Sage 100 Contractor

Sample Reports

A tour of Sage 100 Contractor reports that help you gain visibility into your business



See clearly. Respond confidently. Understand completely.

To run your business effectively and manage projects profitably, you need fast access to key metrics and indicators before, during, and after a job. Sage 100 Contractor puts financial and operations information at your fingertips with over 1,200 prebuilt reports plus the ability to create your own custom reports. Getting the financial big picture is no longer a big hassle. And no project detail escapes you because you can drill down to the transaction level with ease. With Sage 100 Contractor, you're informed and in charge.

The reports in this book provide a glimpse of the insight Sage 100 Contractor provides. To learn best practices for report creation and analysis, visit www.SageU.com/Sage100Contractor and review training options. For a complete reporting demonstration, contact your authorized Sage business partner or call 800-628-6583.

Contents

- 4 Information at a Glance
- 4 User Dashboard
- 6 Dashboard–Change Order View
- 7 Project Work Center

8 Customize Reporting

- 8 Report Writing Wizard
- 9 Sample Reports
- 9 Job Cost & Job Cost Drill Down
- 10 Progress Billing Report
- 11 Bond Report
- 12 Over/Under Billings Screen
- 13 WH-347 Report and HR Forms
- 14 Committed Cost Variance Report
- 15 Appendix: Assortment of Sample Reports

Customizable User Dashboard



With Sage 100 Contractor, a high-definition view of your business is a mere click away. A customizable User Dashboard displays key reports and indicators that help you make better decisions, address challenges, and seize opportunities. Take a high-level look across your business. Or drill down in to the detail. Sage 100 Contractor keeps you in the know.

eal-time operations and Gredt Card Clearing 0.00 Due in 7 Days Due in 30 Days Overdue 1-30 Overdue > 30 innancial information you All Other Cash Accounts 2,413.18 0.00 0.00 95,641.07 113,348.09 need to improve visibility Cash Position Copy 2 X Service Receivables Aging Copy 2 X into all corners of your Total Cash + Receivables 396,111.32 0.00 0.00 0.00 1,862.59 business and improve Total Cash + Receivables 478,288,52 478,288,52 1 1 1		EXit File Options Help					
Your customizable user General Checking 78,520,35 Due in 7 Days Due in 30 Days Overdue 1-30 Overdue > 30 Payrol Checking 940,01 0.00 0.00 244,847,68 102,458,67 Payrol Checking 0.00 0.00 0.00 25,541,07 113,348,09 Into all corners of your business and improve business and improve cerformance and service. Cash Position Casc, 2 & X Service Receivables Aging Core 2 & X Cash Position Casc, 2 & X Due in 7 Days Due in 30 Days Overdue 1-30 Overdue 30 Cash Position Casc, 2 & X Esc Current Lubibles 478,288,52 Esc Current Lubibles 478,288,52 Less than 30 Days 0.00 0.00 0.00 0.00 0.00 1,862,551 More than 30 Days 0.00 0 0.00 113,064,65 114,064,660 1,003,961,90 1,000,660 My Aler		Add/Remove Content			Las	st refreshed: Wednes	day, August 03, 2011 10:14 AM
Your customizable user dashboard displays the real-time operations and financial information you need to improve visibility into all corners of your business and improve performance and service. Payrol checking 0 94.0.1 0.00 0.00 0.00 244,847.66 102,458.67 Cash Position business and improve performance and service. Cash Position Cash Receivables 475,280.52 Cash Position Cash Position Cash Receivables 475,193.35 Cash Position Cash Position Cas		Cash Accounts Edit	Copy 7 X	Payables Agin	g		Copy ? X
Your customizable user dashboard displays the real-time operations and financial information you need to improve visibility into all corners of your business and improve performance and service. Imid chedring 0.00 0.00		General Checking	78,520.35	Due in 7 Days	Due in 30 Days	Overdue 1-30	Overdue > 30
dashboard displays the real-time operations and financial information you need to improve visibility into all corners of your business and improve performance and service.		Payroll Checking	940.81	0.00	0.00	244,847.68	102,458.67
creats indicated chapting is the real-time operations and financial information you need to improve visibility into all corners of your business and improve performance and service. Cash Position Case 2 & Service Receivables Aging	Your customizable user	Field Checking	302,86				
real-time operations and financial information you need to improve visibility into all corners of your business and improve performance and service. Outstanding Change Orders Copy 2 X Less than 30 Days 0.00 Outstanding Change Orders Copy 2 X Less than 30 Days 0.00 My Alerts Copy 2 X Hik Werk Next Week Next Week Next Week Next Week Next Week Next Week Next Week Outstanding Vendor Discounts Copy 2 X Service Receivables Aging Copy 2 X Service Receivables Aging Copy 2 X Due in 30 Days Overdue 1-30 0 Overdue	dashboard displavs the	Check Clearing	0.00	Receivables A	ging		Copy 2 X
financial information you need to improve visibility into all corners of your business and improve performance and service.		Credit Card Clearing	0.00	Due in 7 Days	Due in 30 Days	Overdue 1-30	Overdue > 30
need to improve visibility into all corners of your business and improve performance and service.Cash Position Total Cash ReceivablesConv 2 k 396,11.32 172,208,522 1.55Service Receivables Aging 0.00Conv 2 k 0.00Dutstanding Change Orders Conv 2 k Less than 30 Days 0.00Conv 2 k 12,264,47This Quarter 112,364,47Conv 2 k 0.00Conv 2 k 0.00My Alerts Expiring Vendor Discounts This weekConv 2 k 14,865,50More than 30 Days 0Conv 2 k 12,264,47This Quarter 112,364,47This Quarter 112,364,47My Alerts Discounts Conv 2 k This weekConv 2 k 10More than 30 Days 0Conv 2 k 13,871,55This WeekMy Alerts Discounts Conv 2 k This weekConv 2 k 110,000Conv 2 k 110,000Conv 2 k 110,000Conv 2 k 111,000My Alerts Discounts Conv 2 k This weekConv 2 k 111,000Conv 2 k 111,000Conv 2 k 111,000Conv 2 k 111,000My Alerts Discounts Conv 2 k This weekUnread Alerts 0Conv 2 k 111,000Conv 2 k 111,000Conv 2 k 110,000My Alerts DiscountsUnread Alerts 0Unread Alerts 0Unread Alerts 0Conv 2 k 110,000Conv 2 k 110,000My Alerts DiscountsUnread Alerts 0Unread Alerts 0Unread Alerts 0Conv 2 k 110,000Conv 2 k 1000		All Other Cash Accounts	2,413.18	0.00	0.00	95,641.07	113,348.09
into all corners of your business and improve performance and service. Total Cash + Receivables 396,111.32 Due in 7 Days Due in 30 Days 0.00 0.00 0.00 1,662.50 Duttstanding Change Orders Copy 2 X Less than 30 Days 0.00 Copy 1 X This Month 11,234,437 1,204,483.52 2,053,251.32 Direct/Equip/Shop 384,472.24 1,111,875.90 1,600,361.99 Overtee 30 1,600,361.99 Outstanding Change Orders Copy 2 X 3,871.55 Direct/Equip/Shop 384,472.24 1,111,875.90 1,600,361.99 My Alerts Copy 2 X All Alerts Unread Alerts 0 0 0 Expiring Vendor Discounts Copy 2 X This Week Next Week Next Week 500 500 500		Cash Position	Copy 7 X	Service Receiv	ables Aging		Copy ? X
business and improve performance and service. Dutstancing Change Orders copy 2 X Less than 30 Days 0.00 My Alerts Cash Position Cash Posi		Total Cash	82,177.20			Overdue 1-30	Overdue > 30
Defformance and service. Less Current Liabilities 479,139.35 Concent form Conce		Receivables	396,111.32	0.00	0.00	0.00	1,862.50
Cash Position (850.83) Outstanding Change Orders Copy 2 X Direct/Equip/Shop 384,472.24 1,111,875.90 1,809,361.99 Overhead 24,422.54 93,242.70 184,080.68 Administrative 5,476.59 22,201.76 46,746.00 Income from (302,006.90) (22,836.84) 13,062.65 My Alerts Copy 2 X All Alerts Unread Alerts 0 0 Expiring Vendor Discounts Copy 2 X \$ in 1000s 500 500 500 This Week Next Week Next Week \$ in 100s 500 500	business and improve	Total Cash + Receivables	478,288.52				
Lash Position (asubs) Operating Income 112,364.47 1,204,483.52 2,053,251.32 Outstanding Change Orders Copy ? X Direct/Equip/Shop 384,472.24 1,111,875.90 1,809,361.99 Unread Nerts 0 3,871.55 0 022,006.90 (22,836.84) 13,062.65 My Alerts Unread Alerts 0 0 5470.59 22,201.76 46,746.00 Expiring Vendor Discounts 0 0 5 500 24.25 5 500 Stin Unread Alerts 0 0 0 0 5	performance and service.	Less Current Liabilities	479,139.35	Income from (Operations		Copy 2 X
Outstanding Change Orders Cov ? X Less than 30 Days 0.00 3,871.55 My Alerts 0 All Alerts 0		Cash Position	(850.83)	Operating Income			
Less than 30 Days 0.00 More than 30 Days 3,871.55 My Alerts All Alerts Unread Alerts 0 0 0 0 0 0 0 0 0 0 0 0 0			a shi n a	Direct/Equip/Shop	384,472.24	1,111,875.90	1,809,361.99
Description Mode (Init ad Days) 0.00 3,871.55 My Alerts Copy ? X All Alerts Unread Alerts 0 0 Expiring Vendor Discounts Copy ? X This Week Next Week	Q	standing Change Orde	SCODY 2 X	Overhead	24,422.54	93,242.70	184,080.68
My Alerts. Copy 2 X All Alerts Unread Alerts \$ in 1000s Expiring Vendor Discounts. Copy 2 X This Week Next Week		Less than 30 Days More than	30 Days	Administrative	5,476.59	22,201.76	46,746.00
All Alerts Unread Alerts \$ in 1000s Income Expense 0 0 Expining Vendor Discounts Copy 2 8 This Week Next Week		0.00 3	,871.55		(302,006.90)	(22,836.84)	13,062.65
All Alerts Unread Alerts \$ in 1000s Income Expense 0 0 0 Expining Vendor Discounts Coov 2 8 This Week Next Week 0		My Alerts	Copy ? X	Income and Ex	kpenses		COPY 7 X
Expiring Vendor Discounts Corr 2 & This Week Next Week							
Expiring Vendor Discounts Copy 2 8 200 This Week Next Week 0		A STATE OF A				Incom	e Expense
This Week Next Week							
This Week Next Week o		Expiring Vendor Disco	unts Copy 2 X				
0.00 Jah Féb Mar Apr May Jun Jul Aug Sep Oct Nov Dec		This Week	Next Week	0			
		(11-14/14)	0.00	Jan Féb Ma	er Apr May Jun	Jul Aug Sep	Oct Nov Dec
							Copy 7 X

Features

- Instant access to the reports and charts that matter to you most.
- Drill down to the underlying detail.
- Receive automated daily Custom Alerts when predefined events occur.
- Each user has the ability to personalize their Dashboard.

- Access your key business and project information in once place.
- Make more informed business decisions.
- Gain a better picture of your company's financial health.
- Identify potential problems and make corrections quickly.

Davideouri - Quistanding Change Orders. Nore than 30 Days

EXit File View Options Help

Dashboard - Outstanding Change Orders 10/06/11 Managed Rite Construction Dashboard - Outstanding Change Orders More than 30 Days Date < 09/06/2011, Status 2 to 4, Requested Amount <> 0,... Record# Order# Descriptio Requested Date Status 207 Wood Elementary School 5 1 05/29/2011 Office Windows Open 2,733.05 4 Job Totals: 2,733.05 EXit Edit Options Help E. + > > Job 207 - Wood Elementary School + Phase ÷ ۲ Description Office Window Su Change# Ap € Reason Security Window Upgrade I Client PO# Del • User Def1 De User Def2 Prime Change Details Budget and Sub Change Det Row Description Material Material Estimate 2,160.51 Estimate O/H Budget 2,160.51 Overhead Entered 06/21/2011 User Dave Routing

Enter a description of the change work

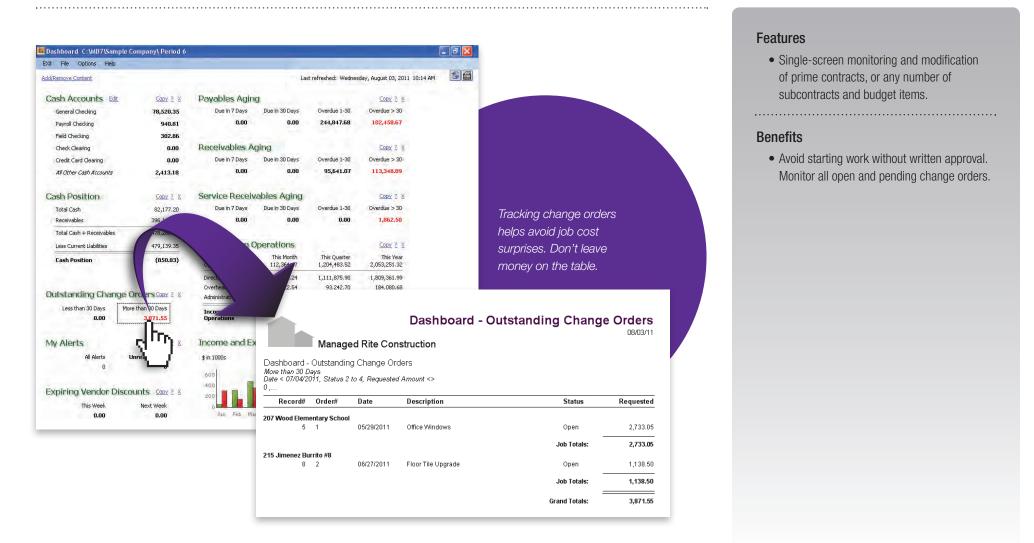
From your dashboard, you can easily click an area of interest, such as Outstanding Change Orders, and pull up the report. Once you get the report, you can then also drill down to individual records right from the same screen for greater clarity on where the numbers come from.

Date	05/20	9/2011	Status	2 - Open	~
bmitted	-	9/2011	СО Туре	0 - None	× [
proved	0072.		Submit to	Farrell Faber & As	ssoc., Ir
nvoiced			Submit by	4 - Jones Dave	
ay Requ	lested		2	Upgrade	
elay App	roved	3	2	Hot List	
				Lock Edit	
ails				Lock Edit	_
ails Estimat	ed 0/	HRate	Profit Rate	Lock Edit	~
0100 S		H Rate	Profit Rate		^
Estimat 28.			The second s	Requested	×
Estimat 28.	26	15.00	10.00	Requested 35.75	×
Estimat 28. 2.	26 46	15.00	10.00	Requested 35.75 3.11	2,733.05
28.	26 46 Req	15.00 15.00	10.00 10.00	Requested 35.75 3.11 6 Requested	2,733.05

- 0 ×

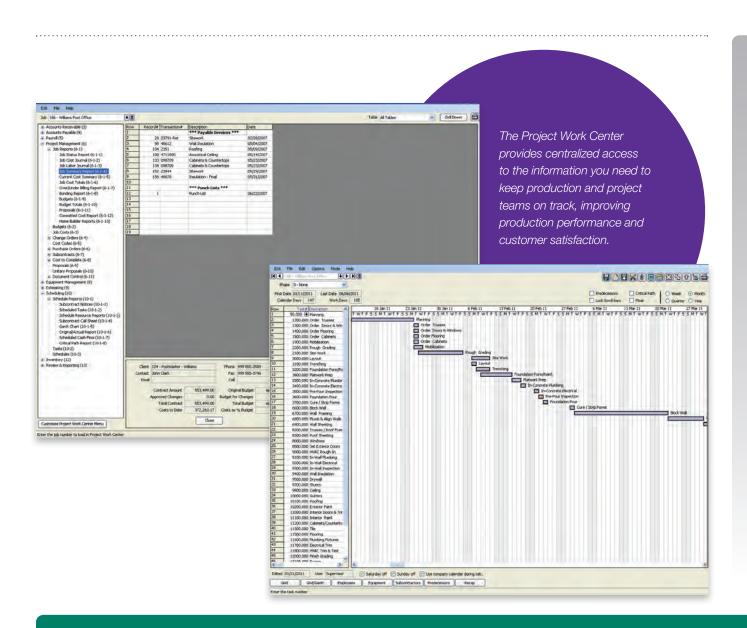
Dashboard–Change Order View





Project Work Center





Features

- All-in-one command center for key project details.
- Arrange menu items to view only what you want.
- Hot lists enable you to easily see and act on all outstanding project management and accounting tasks.
- Job costs show high-level job information, such as approved changes and costs to date.
- Charting capabilities enable you to examine production schedule by task grid, Gantt chart or critical path.

- Quickly view and access important job elements that require your attention, such as project management and accounting tasks, from a single screen.
- Manage every essential task for a job.

Report Writing Wizard



Dive deeper into the details that matter to you most with our sophisticated custom report writing tool. Sage 100 Contractor makes it easier to create, modify, and edit your reports so you're able to glean more intelligence from your data.

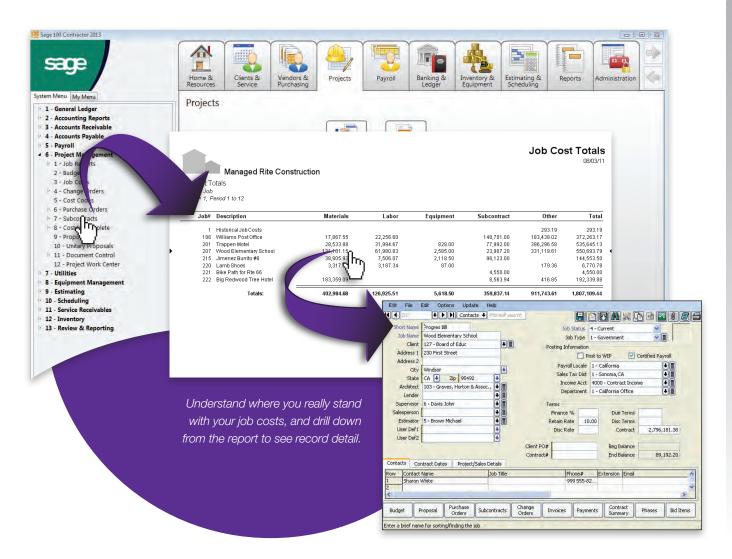
EXit File	Edit	Insert Help	
Title		Table 🛛 Form 💽 New Form Automatic 💌	
	L.		
prp ins	del	1, 1, 1, 1, 1, 1, 1, 1, 1, 1, 1, 1, 1, 1	
Heading	+	🖾 New Report Launch 🛛 🔀	^
Heading	+		
Detail	+	O Create a new report using the wizard	
Detail	+	O Browse for an existing report	
	+		
	+	Start with a blank report	
	+		
	+	upen a verand report.	
	+		
	+		
	+		
	+		
	+		
	+	OK. Cancel	
	+		
	+		
	+		
	+		v
<u> </u>			
Mode: Add Text	1		

Features

- Step-by-step guidance for creating custom reports.
- Customize columns, names, charts, and more.

- Take reporting to the next level.
- Easily create, modify, and edit your reports.
- Look at your business and projects, your way.

Job Cost and Job Cost Drill Down





Features

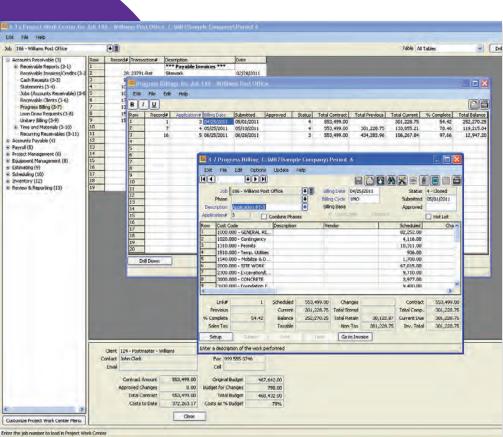
- Run reports by job, job status, phase, date range, cost code, project manager, customer, and more.
- Click on one piece of information in order to drill down into related detail.
- See up-to-the minute estimated vs. actual cost reports.

- Analyze job progress with up-to-the-minute information.
- Identify where you're making money and losing money.
- Make course corrections based on quality data.
- Eliminate guesswork and misinformation.

Progress Billing Report



List He Help Job 186 - Williams Post Office Accounts Receivable (3) Real-time reports, like Cash Receipts (3-3) Statements (3-4) progress billing, improve Receivable Clients (3-6) your ability to manage jobs, costs, and revenue. Reports you can trust Payrol (5) Project Management (6) Equipment Management (8) lead to improved ability Estimating (9) E Scheduling (10) Inventory (12) to manage production E Review & Reporting (13) and operations with meaningful impact.



Features

- Shows how far along a project and its phases are, along with revenue earned for each.
- Prints on the AIA G702 and G703 forms as well as a number of other progress billing formats.
- Displays only the necessary information to share with the customer.

- Help managers determine the amount of work completed in a project and the value of that completed work.
- Use this report combined with a retention invoice to provide organized and clear billing to the customer.

Bond Report



Off-the-shelf accounting systems can help with basic bookkeeping tasks but they typically fail to provide contractors with the reporting needed to understand how each project affects the bottom line. To successfully manage your operations and respond confidently to complex challenges—such as obtaining bonding and certified payroll—you need an operations management system with construction-specific reporting features. Sage 100 Contractor delivers.

Get bonded and stay bonded. Bonding requirements have grown increasingly rigorous. Sage 100 Contractor empowers you to handle this critical process with ease. You can quickly produce an up-to-the-minute, industrystandard Bond Report for your bonding or surety company.

Job# Current Contract	Current Budget	Estimate Profit	Cost to Date	% Budget	Profit to Date	Earned to Date	Billed to Date	Under Billing	Cost to Complete	Remain Contract
1 - Historical Job Cos										
186 - Post Office 553,499.00 201 - Motel Remodel	293 19 468,432.00	-293 19 85,067.00	293,19 372,263,17	100.00	-293,19 67,602,74	439,865,65	540,690.30	-100,824.64	96,168,83	12,808,70
1,970,916.00	1,944,227.80	26,688.20	535,645.13	27.55	7.352.60	542,987.36	755,639.12	212,651.76	1,408,582.67	1,215,276,88
207 - Elementary Sch 2,796,181.38	2,381,012,00	415,169.38	651,876,51	23.18	96,236.26	648,154.84	750,095.57	-101,940.73	1,829,135,49	2,046,085.81
215 - Restaurant Ren 380.00 216 -Pete Harbin Res	379.535.62	-379 155.62	144,553.50	38,09	-144,420.38	144.74		144,74	234,982 12	380.00
220 - Office Building	42,455.84	-42.455.84	5,735.34	13.51	-5,735.78		4,506.89	-4,506.89	36,720.50	-4,506.89
5,320,976.38	5,215,956.45	105.019.93	1,610,366.84		20,742.25	1,631,152.60	2,050,931.88	-419,779.28	3,605,589,61	3,270,044.50
* Total Costs exceed	budget. Costs a	e used for repo	n.							
Report 6-1-8-21 Supervisor					Page 1	of 1				08/05/2005 12:10 PM

Features

- Report shows:
 - Current contract
 - Current budget
 - Profit estimate And more

- Billed to date

- Cost to complete

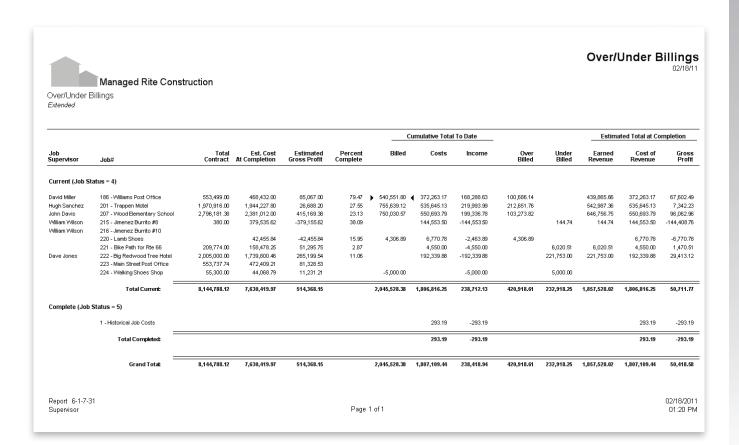
- Cost to date
- Designed with input from CPAs and bonding surety companies.

- Demonstrate your financial credibility.
- Meet your bonding company's or surety's reporting requirements.
- Get bonded and stay bonded.
- Ensure job costs and expected income are accurate in real-time or up to the minute.

Over/Under Billings Report



With Sage 100 Contractor, running an Over/Under Billing report for each project is simple. Utilize this report to stay on top of jobs. Provide it to bonding agents to demonstrate your company's financial health and operating performance.



Features

- Report shows:
 - Project costs
 - Project budget
 - Job profit by percent
 - Amount earned
 - Amount billed
 - Amount over/under billed

Benefits

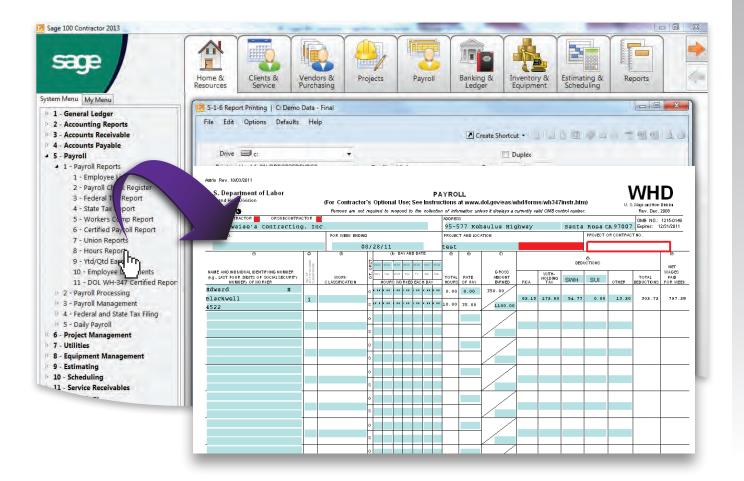
 Proactively address over and under billings on a job.

- Always have an accurate measure of profitability close at hand.
- Forecast where projects are headed.
- Comply with rigorous surety reporting requirements.

WH-347 Report and HR Forms



Sage 100 Contractor makes it easy to print and file forms, such as WH-347, to ensure compliance with Federal reporting requirements.



Features

- Displays prevailing wages and fringes based on Department of Labor requirements.
- Available at the click of the button.
- Includes over 70 customizable HR forms.

- Simplifies compliance for contractors working on public buildings.
- Enables you to easily file the required weekly Federal form.
- Simplifies HR management for time and pay, hiring, discipline, evaluations, and more.

Committed Cost Variance Report



Project details don't overwhelm you—they empower you. With just a few mouse clicks, Sage 100 Contractor assembles data into detailed reports, graphs, and screens. The information you need to run your business is close at hand, enabling you to spot trends, identify challenges, and completely understand the performance of your projects and financial health.

Committed Budget/Cost Variance

Contract of the

Managed Rite Construction

Committed Budget/Cost Variance

Code #	Description	Budget	Committed Costs	Difference	Job Cost to Date	% Committed	Committed Remaining	Variance
0.57	and the second second					200		
	neral Requirements	10000		101130-	and			2010/2012
1000.000	GENERAL REQUIREMENTS.	1,834.00		1,834:00	23,741.63			23,741.63
1020.000	Contingency	6,000.00		6,000,00				
1310,000	Permits	332,577.80		332,577.80				
1510,000	Temp. Utilities	3,169.00		3,169.00	-			
	Sub Totals:	343,580.80	1	343,580.80	23,741.63			23,741.6
2 Sit	e Work			100				
2000.000	SITE WORK	168,970.00	168,970.00		88,500.00	52.38	80,470.00	
2300.000	Excavation/Export/FII	5;749,00	5,741.25	7.75	5,741.25	100.00		
2900.000	Landscaping	- 11,004.00	11,004.00	100	10.9.430		11,004.00	
	Sub Totals:	185,723.00	185,715.25	7.75	94,241.25		91,474.00	
3 Co	ncrete							
3000.000	CONGRETE	A second			19,045.40			19,045.4
3100.000	Foundation Formwork	24,221.00		24,221.00	14,080.45			14,080.4
3200.000	Foundation Reinforcement	28,098.00		28.098.00	9,410.87			9,410.B
3300.000	Foundation Cast-in Place	198,559.00	22.047.30	176,511.70	136,984.97	100.00		114,937.67
3340.000	Slab Prep	4,503.00	1.202 74	3,300.26	and a second second	in parts	1.202.74	
3350.000	Slab Cast-in-Place	4,050.00	1,560.00	2,490.00			1,560.00	
	Sub Totais:	259,431.00	24.810.04	234,620.96	179,521.69		2,762.74	157,474.3

Features

- Report shows:
 - Each job line item with projected cost.
 - Amount of dollars committed to line item to date.
 - The variance of the line item cost to budgeted amount.
- Total costs and variance for the project.

- Quickly report on the cost status of projects.
- Document cost variances and the impact on projects.
- React to cost variances promptly when they appear.



Job Profitability 12/07/11 Managed Rite Construction Job Profitability Combined Contract and Service Period 1 to 12, Job# 186 to 207 Costs % of Contract Service Profit % **Total Costs** Billing Gross Profit Job Billing Billing Billing 186 Williams Post Off 378,941.94 540,551.80 69.79 2,400.00 164,009.86 30.21 201 Trappen Motel 540,189.59 71.49 755,639.12 215,449.53 28.51 207 Wood Elementar 559,766.68 74.63 750,030.57 190,263.89 25.37 Grand Totals: 1,478,898.21 2,046,221,49 2,400.00 569,723.28



	<i>I</i> anaged Rite Constru	uction				Jo	b Statı	is Re
Job Status Repo Land Job# 228 Room A Period# 12	ort							
Record# Ite	m# Description	I	Ľ	Date	Amour	x		
	Original Co	ntract			216,000.0	00		
			Con	tract to Date:	216,000.0	 00		
Code# 1020.000 1050.000 1310.000 1510.000	<i>Description</i> Contingency Bonding Permits Temp. Utilities	C <i>ost Type</i> Material Labor Material Material	Original Budget 25,000.00 25,000.00 25,000.00 25,000.00	Current Budget 25,000.00 25,000.00 25,000.00 25,000.00	Period Costs	Total Costs	% Comp	Projecter 25, 25, 25, 25,
8300.000 10900.000	Special Doors Wardrobe/ClosetAccess.	Material Material	25,000.00 25,000.00 25,000.00	25,000.00 25,000.00 25,000.00	8,000.00	8,000.00	32.00	25, 25, 25,
		d Billed P 520.00	Period Received 10,368.00	<i>JTD Billed</i> 11,520.00		<i>JTD Received</i> 10,368.00		<i>J</i> . 1,



	Progress Billing Application: 1 Period: 12/07/2011							
Job Locati	on: Room Addition							
							Application: 1 Period: 12/07/	
218,000.00 0.00 218,000.00	Contractor's Certification The undersigned contractor certifies that, to the best of the contractor's knowledge, the work on the above named job has been completed in accordance with the plans and specifications to the level of completion indicated on the attached schedule of completion.	Description of Work 1020.000 Contingency 1050.000 Bonding 1310.000 Permis 1510.000 Temp. Utilities 8300.000 Special Doors 10900.000 Wardrobe/Clos	Scheduled Plus Charges 36,000 36,000 36,000 36,000 36,000 36,000	Previous Complete	Current Complete 36,000	Total Complete 36,000	Balance Contract 36,000 36,000 36,000 36,000 36,000	Total Retained 3,600
3,600.00	Contractor:	Totals:	216,000		36,000	36,000	180,000	3,600
0.00 32,400.00 183,600.00	Cara.							
	216,000.00 0.00 216,000.00 36,000.00 3,600.00 32,400.00 0.00 32,400.00	Application: 1 Period: 12/07/2011 Job Location: Room Addition Contractor's Certification 218,000.00 218,000.00 38,000.00 38,000.00 38,000.00 32,400.00 Date: 0.00 32,400.00	Application: 1 Period: 12/07/2011 Job Location: Room Addition Contractor's Certification 218.000.00 Dot best of the contractor's contractor certifies that, to the best of the contractor's certification 218.000.00 the level of completion indicated on the attached schedule of completion. 38.000.00 Contractor: 32.400.00 Date: 0.00 Date: 0.0	Application: 1 Period: 12/07/2011 Job Location: Room Addition	Application: 1 Period: 12/07/2011 Job Location: Room Addition Contractor's Certification 216.000.00 The undersigned contractor certifies that, to the best of the contractor's fromiledge, the under on the best of the contractor's fromiledge, the under on the best of the contractor's completion. 216.000.00 216.000.00 3.800.00 Contractor: 3.000 Contractor:	Application: 1 Period: 1207/2011 Job Location: Room Addition Contractor's Certification L16.00.00 The undersigned contractor certifies that, to the best of the contractor's knowledge, the work on the lavel of completion of Work Completed The amount its ked below are nouncied to he neares I dialar. Description of Work Completed The amount its ked below are nouncied to he neares I dialar. Description of Work Completed The amount its ked below are nouncied to he neares I dialar. Description of Work Completed The amount its ked below are nouncied to he neares I dialar. Description of Work Completed The amount its ked below are nouncied to he neares I dialar. Description of Work Completed The amount its ked below are nouncied to he neares I dialar. Description of Work Completed The amount its ked below are nouncied to he neares I dialar. Description of Work Completed The amount its ked below are nouncied to he neares I dialar. Description of Work Completed The amount its ked below are nouncied to he neares I dialar. Description of Work Completed The amount its ked below are nouncied to he neares I dialar. Description of Work Completed The amount its ked below are nouncied to he neares I dialar. Description of Work Completed The amount its ked below are nouncied to he neares I dialar. Description of Work Completed The amount its ked below are nouncied to he neares I dialar. Description of Work Completed The amount its ked below are nouncied to he neares I dialar. Description of Work Completed The amount its ked below are nouncied to he neares I dialar. Description of Work Completed The amount its ked below are nouncied to he neares I dialar. Description of Work Completed The amount its ked below are nouncied to he neares I dialar. Description of Work Completed The amount its ked below are nouncied to he neares I dialar. Description of Work Completed The amount its ked below are nouncied to he neares I dialar. Description of Work Completed The amount its ked below are nouncied to he neares I dial	Application: 1 Period: 12/07/2011 Job Location: Room Addition Contractor's Certification The undersigned contractor certifies that, to the bereform the points and specifications to able of the contractor's contractor is monifolds, the unit on bereform the points and specifications to able of the contractor's contractor is contractor to the attached schedule of completion. 216,000.00 216,000.00 3,800.0	Application: 1 Period: 12/07/2011 Job Loostion: Reem Addition

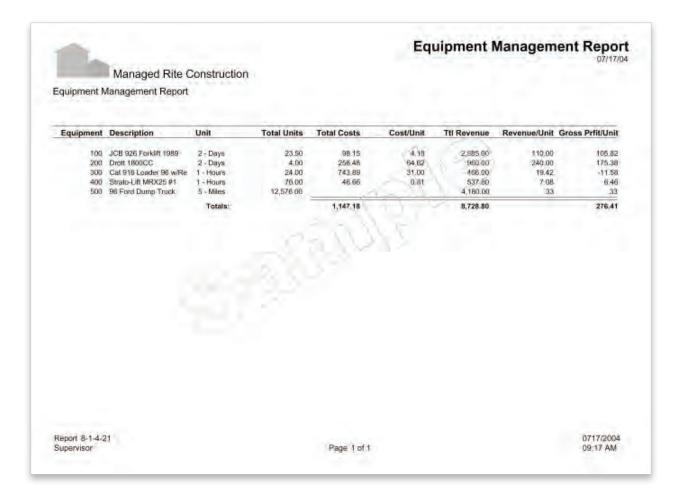


			1	ncome S	tatemer 03/06	
Managed Rite Constru	ction					
ncome Statement eriod and YTD eriod 2 to 2						
For 1 Month Ending February 2006	Period	% Income	1 -	Year	% Income	
Operating Income						
Contract Income	86,545.00	57.46	%	171.545.00	64.43	%
Job Income	64,073,24	42.54	%	94,710.24	35.57	%
Total Operating Income:	150,618.24	100.00	%	266,255.24	100.00	%
lirect Expense						
Material	30,545.42	20.28	%	84,441,25	31.71	%
Subcontractors	42,874.48	28.47	96	81,616,66	30.65	%
Direct Workers' Comp	2,455.56	1.63	%	7,879.22	2.96	9
Total Direct Expense:	75,875.46	50.38	%	173,937.13	65.33	9/
Total Direct & Equip/Shop Expense:	75,875.46	50,38	%	173,937.13	65.33	%
Gross Profit:	74,742.78	49.62	%	92,318,11	34.67	%
Overhead Expense						
Office Supplies	165.00	0.11	%	390.45	0.15	1%
Cellular Phone	451.00	0.30	%	930.00	0.35	%
Plan Fees	2,640.55	1.75	56	2,640.55	0.99	%
Bonding Fees	1,565.00	1.04	%	1,565.00	0.59	%
O/H Liability Insurance	2,845.00	1.89	%	5,690.00	2.14	%
Total Overhead Expense:	7,666.55	5.09	%	11,216.00	4.21	%
Total Indirect Expense:	7,666.55	5.09	%	11,216.00	4.21	%
Income from Operations:	67,076.23	44.53	%	81,102,11	30.46	%



Managed R	ite Construction		Comm	nitted Costs 08/05/05
Committed Costs				
Cost Code	Budget + Changes	Cost To Date	Committed Costs	Remaining Budge
1000.000 - GENERAL REQUIREME	EN 69.942.00	39.076.80		30,865,20
1020.000 - Contingency	3,500.00	Added State		3,500.00
1310.000 - Permits	10,311.00			10.311.00
1510.000 - Temp. Utilities	796.00	778.32		17.68
1520.000 - Field Office & Sheds	1 2 3 1 9 9	215.00		-215.00
1540.000 - Mobilize & Demobilize	1,446.00	878.90		567.10
2000.000 - SITE WORK	56,985.00	56,985.00	21,750.00	-21,750.00
2300.000 - Excavation/Export/Fill	8,151.00	1.510.31	211100.04	6,640.69
3000.000 - CONCRETE	3,381.00	680.00		2,701.00
3100.000 - Foundation Formwork	7,695.00	6,214,46		1,480.54
3200 000 - Foundation Reinforcem		455.72		-38.72
3300.000 - Foundation Cast-in-Pla		5,226.44	230.70	-391.14
3340.000 - Slab Prep	14,495.00	5,480.71		9,014.29
3350.000 - Slab Cast-in-Place	7.644.00	8,697,82	752.83	-1.806.65
4000 000 - MASONRY	37,125.00	37,125.00	37,125.00	-37,125.00
5100.000 - Structural Steel	10,180.00	10.943.50		-763.50
6100.000 - Rough Framing	39,339.00	8,669.14		30,669.86
6120 000 - Wall Framing	2.095.00	1,953,73		141.27
6130.000 - Roof Framing	11,088.00	12,019,71		-931.71
6190.000 - Truss (Prefab)	15,070.00	16,200 27		-1,130.27
6200.000 - Finish Carpentry	8,778.00	5,514,42		3,263,58
6400.000 - Custom Casework	44.000	732 54		-732 54
6700 000 - Rough Hardware	655.00	713.01		-58.01
7000.000 - TERMAL & MOISTURE	24.00	25.20		-1.20
7200.000 - Insulation	4,180.00	0000	4,180.00	
7300.000 - Roofing	9,850.00	9,850.00	and a second s	
8100.000 - Metal Doors & Frames	7,507.00	5,090 14		2,416.86
8500.000 - Windows	19,821.00	19,821.00	19,821.00	-19,821.00
9000.000 - FINISHES		9,309.00	-9,309,00	
9100.000 - Stucco	14,551.00	14,551.00		
9250.000 - Gypsum Board	9,309.00		9,309.00	
9300.000 - Ceramic Tile	1,795.00	1,795.00	-0.50	0.50
9500 000 - Acoustical Treatment	2,450.00	2,450.00		
9900.000 - Painting	9,255.00	9,255.00		
10300.000 - Fireplaces & Stoves		4,180.00	-4.180.00	
10800.000 - Bath Accessories	733.00	187.68		545.32
15100.000 - Plumbing	5,013.00	5,013.00	2,104.00	-2,104.00
15700.000 - HVAC	19,369.00	19,369.00	2.925.00	-2.925.00





For more information about Sage 100 Contractor:

Visit: Sage100Contractor.com

Call: 800-628-6583

Contact your local Sage 100 Contractor business partner

Sage Construction and Real Estate

15195 NW Greenbrier Parkway | Beaverton, OR 97006 | 800-628-6583 | www.SageCRE.com

©2012 Sage Software, Inc. All rights reserved. Sage, the Sage logos, and the Sage product and service names mentioned herein are registered trademarks or trademarks of Sage Software, Inc., or its affiliated entities. All other trademarks are the property of their respective owners. SPK 12-02333 05/12

